Fortress Transportation and Infrastructure Investors LLC

Bank of America 2019 Leveraged Finance Conference December 4, 2019



FORTRESS TRANSPORTATION & INFRASTRUCTURE

Disclaimers

IN GENERAL. This disclaimer applies to this document and the verbal or written comments of any person presenting it. This document, taken together with any such verbal or written comments, is referred to herein as the "Presentation."

FORWARD-LOOKING STATEMENTS. Certain statements in this Presentation may constitute "forward-looking statements" within the meaning of the Private Securities Litigation Reform Act of 1995, of Fortress Transportation and Infrastructure Investors LLC (referred to in this Presentation as "FTAI," the "Company," or "we"), including without limitation, ability to achieve key investment objectives, expansion and growth opportunities, pipeline activity and investment of existing cash, ability to successfully close deals for which we have letters of intent or "LOIs", actual results as compared to annualized data, expectations regarding additional FAD and/or EBITDA from investments, growth of and ability to expand Jefferson Terminal, Central Maine and Québec Railway ("CMQR"), Repauno and Long Ridge, whether equipment will be able to be leased, completion of new infrastructure and commencement of new operations within the Infrastructure business, bank borrowings and future debt and leverage capacity, financing activities and other such matters. These statements are based on management's current expectations, estimates and beliefs and are subject to a number of trends and uncertainties that could cause actual results to differ materially from those described in the forward-looking statements made in this Presentation. For a discussion of some of the risks and important factors that could affect such forward-looking statements, see the sections entitled "Risk Factors" and "Management's Discussion and Analysis of Financial Condition and Results of Operations" in the Company's most recent annual report on Form 10-K and quarterly report on Form 10-Q (when available) and other filings with the U.S. Securities and Exchange Commission, which are included on the Company's website (www.ftandi.com). In addition, new risks and uncertainties the age for with are booking statements. Such forward-looking statements speak only as of the date of this Presentation. The Company's website (were an unual report on Form 10-K and quarterly rep

PAST PERFORMANCE. Past performance is not a reliable indicator of future results and should not relied upon for any reason. Annualized data is presented for illustrative purposes only and should not be considered indicative of future performance or actual results for any period.


NO OFFER; NO RELIANCE. This Presentation is for informational purposes only and does not constitute an offer to sell, or a solicitation of an offer to buy, any security and may not be relied upon in connection with the purchase or sale of any security. Any such offer would only be made by means of formal documents, the terms of which would govern in all respects. You should not rely on this Presentation as the basis upon which to make any investment decision.

NON-GAAP FINANCIAL INFORMATION. This Presentation includes information based on financial measures that are not recognized under generally accepted accounting principles (GAAP), such as Adjusted EBITDA and FAD. You should use non-GAAP information in addition to, and not as an alternative to, financial information prepared in accordance with GAAP. See Reconciliation and Glossary in the Appendix to this Presentation for reconciliations to the most comparable GAAP measures and an explanation of each of our non-GAAP measures. Our non-GAAP measures may not be identical or comparable to measures with the same name presented by other companies. Reconciliations of forward-looking non-GAAP financial measures to their most directly comparable GAAP financial measures are not available on a forward-looking basis without unreasonable effort.



FTAI Overview

- Owns and acquires *high quality* transportation equipment and infrastructure assets
- Diversified portfolio across the aviation, energy, port and rail sectors
- Combine *income* & growth through a mix of equipment & infrastructure



- 1) Equipment Leasing business consists of Aviation Leasing, and Offshore Energy and Shipping Containers (which were previously separate segments and are now included in Corporate and other). Book equity is calculated as total equity less non-controlling equity interest in equity of consolidated subsidiaries as of September 30, 2019.
- 2) Excludes gain on sale of assets; Annualized Adjusted EBITDA is a non-GAAP measure. Please see "Disclaimers" at the beginning of the Presentation. Please refer to appendix slide "Aviation Annualized Adj. EBITDA and Net Income Reconciliation" included in the Company's Q3 2019 Earnings Supplement, posted on the Company's website for more detail.
- FORTRESS TRANSPORTATION & INFRASTRUCTURE
 - 3) Excludes non-controlling equity interest and Corporate.
 - 4) Infrastructure business consists of Jefferson Terminal, Ports & Terminals, and Railroad segments. Book equity is calculated as total equity less non-controlling equity interest in equity of consolidated subsidiaries as of September 30, 2019.

Aviation: A Differentiated Model – Engines the Key!⁽¹⁾

Engines and Aircraft for Dividend Coverage



Aviation Leasing

- 69 passenger aircraft
- 152 commercial jet engines
- Shareholders' equity of \$1.25 billion



- Engine leasing core competency
- Annualized Adjusted EBITDA Return on Equity⁽²⁾ of 28.7%
- No debt on portfolio
- Approximately \$268.0 million of LOIs as of September 30, 2019
- Team, capital structure, focus = sustainable advantage – becoming a brand





As of September 30, 2019.
 Adjusted EBITDA is a non-GAAP measure. Annualized Adjusted EBITDA is Annualized Adjusted EBITDA Return on Equity excluding gain on sale of assets, for Q3 2019. Annualized data is presented for illustrative purposes only, and should not be considered indicative of future performance or actual results for any period. Please refer to the Aviation Leasing Historical Returns and Reconciliation of Non-GAAP Measures sections, included in the Appendix of the Company's Q3 2019 Earnings Supplement posted on the Company's website, for a reconciliation to the most comparable GAAP measure.

CFM56-5B/7B Engine Market Overview and Opportunity

- Largest engine market ever with ~22,000 engines⁽¹⁾
 - By 2020 aftermarket engines will surpass those under Power By Hour ("PBH") contracts 0
 - In 10 years over 90% of current engines will exit their initial PBH contracts 0
 - Cost of CFM56-5B/7B engine shop visits expected to double in 10 years 0
- FTAI has the potential to generate *meaningful EBITDA contribution* per shop visit⁽²⁾



5B/7B Engine Market⁽¹⁾

\$ in thousands

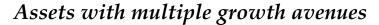
Average After Market Shop Visit Cost⁽¹⁾

1) Per 2017 MBA aviation report. 2) Based on management's estimates. Actuals may vary ORTRESS

FRANSPORTATION 3) Life Limited Parts.

4) Estimated annual after market overhauls; assumes 5 year mean time between removal ("MTBR") of after market engines.

Existing Infrastructure Investments





Jefferson Terminal

- Terminal in Beaumont, Texas, one of North America's largest crude oil refining regions
 - Currently handles crude, ethanol and refined products destined for Mexico
 - Located near 6 major refineries with 2.2 mm b/d capacity
- Strategically located to serve the Gulf coast with international export capabilities
 - Rare Class I rail connectivity (UP, BNSF, KC)
- Sole handler of liquid hydrocarbons in Beaumont

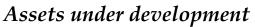


CMQR

- Short line railroad from Montreal to Maine
- Acquired out of bankruptcy
 - 480 miles of owned track
 - ~25,000 annual carloads
- Improving undermanaged assets
- Experienced management team driving organic growth
- Evaluating industrial development opportunities along the railroad



Additional Infrastructure Opportunities





Repauno Port

- 1,630 acre deep-water seaport and logistics hub
- On the Delaware River near Philadelphia
- Active industrial market
 - Liquid storage logistics and warehouse facility
 - Water Depth: 40'
 - Rail connectivity to Conrail
 - Access to I-295 / I-95



Long Ridge Energy Terminal

- 1,660 acre industrial port and rail facility
- Heart of the Marcellus and Utica
 - Currently dry bulk storage and logistics facility
- Existing site infrastructure, connectivity, and access to low-price gas
- Permitting completed on 485 MW gas-fired power plant
- Potential for NGL logistical facility and integration with Repauno



Capital Structure & Financing Strategy

- Conservative approach to leverage
 - Leverage of approximately 58.9%⁽¹⁾⁽²⁾ of total capital
- Total book value attributable to FTAI common shareholders is approximately \$1.0 billion, or \$11.51 per common share⁽³⁾

(\$s in millions)	September 30, 2019
Cash & Cash Equivalents	\$99.3
Total Debt ⁽²⁾⁽⁴⁾	\$1,582.3
Shareholders' Equity	\$977.1
Preferred Equity	\$83.6
Non-controlling Interest	\$45.0
Total Equity	\$1,105.7
Total Capitalization	\$2,688.0
Debt/Total Capital	58.9%

FORTRESS TRANSPORTATION & INFRASTRUCTURE

As of September 30, 2019.
 Includes \$101.2mm of non-recourse debt, net of \$3.3mm of deferred financing costs; gross debt outstanding was \$104.5mm at September 30, 2019.
 Book value per share calculation based on \$977.1mm Shareholders' Equity divided by 84.9mm common shares outstanding at September 30, 2019.
 Total debt is net of approximately \$21.2mm of deferred financing costs; gross debt outstanding was \$1,603.5mm at September 30, 2019.

FTAI: Summary⁽¹⁾

- 1. Aviation: Growing portfolio generating significant contracted cash flow to cover dividend.
- 2. Infrastructure: Attractive, well located, North American port and railroad terminals with multiple opportunities to grow over many years.⁽²⁾

Valuation

	2019 Dividend Yield Sensitivity					. Value Mu Sensitivity	-
	10.0%	7.5%	5.0%		2.0x	1.5x	-
Implied Stock Price	\$13.20	\$17.60	\$26.40	Implied Stock Price	\$23.02	\$17.26	\$1
% Change ⁽³⁾	-27%	-2%	47%	% Change ⁽³⁾	28%	-4%	-3



- FORTRESS TRANSPORTATION & INFRASTRUCTURE
- As of November 29, 2019. For illustrative purposes only. This presentation does not constitute a recommendation or offer to purchase or sell shares of FTAI. Please see "Disclaimers" at the beginning of this presentation.
 See "Disclaimers" at the beginning of the Presentation.
- (3) Compared against November 29, 2019 stock price of \$18.01.