

Fortress Transportation and Infrastructure Investors LLC

Stifel 2021 Virtual Transportation & Logistics Conference

February 10, 2021



Disclaimers

IN GENERAL. This disclaimer applies to this document and the verbal or written comments of any person presenting it. This document, taken together with any such verbal or written comments, is referred to herein as the "Presentation."

FORWARD-LOOKING STATEMENTS. Certain statements in this Presentation may constitute "forward-looking statements" within the meaning of the Private Securities Litigation Reform Act of 1995, of Fortress Transportation and Infrastructure Investors LLC (referred to in this Presentation as "FTAI," the "Company," or "we"), including without limitation, ability to achieve key investment objectives, expansion and growth opportunities, pipeline activity and investment of existing cash, ability to successfully close deals for which we have letters of intent or "LOIs", actual results as compared to annualized data, expectations regarding additional Funds Available for Distribution ("FAD") and/or EBITDA from investments, growth of and ability to expand Jeffersón Terminal, Repauno and Long Ridge, whether equipment will be able to be leased, completion of new infrastructure and commencement of new operations within the Infrastructure business, bank borrowings and future debt and leverage capacity, financing activities and other such matters. These statements are based on management's current expectations, estimates and beliefs and are subject to a number of trends and uncertainties that could cause actual results to differ materially from those described in the forward-looking statements, many of which are beyond our control. FTAI can give no assurance that its expectations will be attained. Accordingly, you should not place undue reliance on any forward-looking statements made in this Presentation. For a discussion of some of the risks and important factors that could affect such forward-looking statements including, but not limited to the ongoing COVID-19 pandemic, see the sections entitled "Risk Factors" and "Management's Discussion and Analysis of Financial Condition and Results of Operations" in the Company's most recent annual report on Form 10-K and quarterly report on Form 10-Q (when available) and other filings with the U.S. Securities and Exchange Commission, which are included on the Company's website (www.ftandi.c

PAST PERFORMANCE. Past performance is not a reliable indicator of future results and should not be relied upon for any reason. Annualized data is presented for illustrative purposes only and should not be considered indicative of future performance or actual results for any period.

NO OFFER; NO RELIANCE. This Presentation is for informational purposes only and does not constitute an offer to sell, or a solicitation of an offer to buy, any security and may not be relied upon in connection with the purchase or sale of any security. Any such offer would only be made by means of formal documents, the terms of which would govern in all respects. You should not rely on this Presentation as the basis upon which to make any investment decision.

NON-GAAP FINANCIAL INFORMATION. This Presentation includes information based on financial measures that are not recognized under generally accepted accounting principles (GAAP), such as Adjusted EBITDA and FAD. You should use Non-GAAP information in addition to, and not as an alternative to, financial information prepared in accordance with GAAP. See Reconciliation and Glossary in the Appendix to this Presentation for reconciliations to the most comparable GAAP measures and an explanation of each of our Non-GAAP measures. Our Non-GAAP measures may not be identical or comparable to measures with the same name presented by other companies. Reconciliations of forward-looking Non-GAAP financial measures to their most directly comparable GAAP financial measures are not available on a forward-looking basis without unreasonable effort.



FTAI Overview

- Owns and acquires *high quality* transportation equipment and infrastructure assets
- Diversified portfolio across the aviation, energy, port and rail sectors
- Combine *income* & *growth* through a mix of *equipment* & *infrastructure*

Two Primary Business Units

Equipment Leasing⁽¹⁾

Income

Growth

\$1,662mm book equity

Industry-leading aviation leasing platform

- Own and lease 272 aircraft and engines
 - Q3 2020 annualized Adj. EBITDA of ~\$286.7mm⁽²⁾
- Significant contracted cash flows
- Differentiated Aviation leasing product

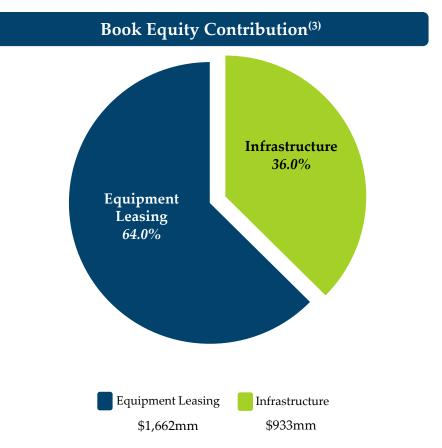


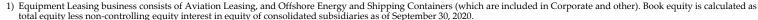
Infrastructure⁽⁴⁾

\$933mm book equity

Substantial asset value across geographies and asset types with significant scarcity value

- Jefferson Terminal
- Repauno Port & Rail Terminal
- Long Ridge Energy Terminal





²⁾ Excludes gain on sale of assets; Annualized Adjusted EBITDA is a non-GAAP measure. Please see "Disclaimers" at the beginning of the Presentation. Please refer to appendix slide "Aviation Annualized Adj. EBITDA and Net Income Reconciliation" included in the Company's Q3 2020 Earnings Supplement, posted on the Company's website for more detail.

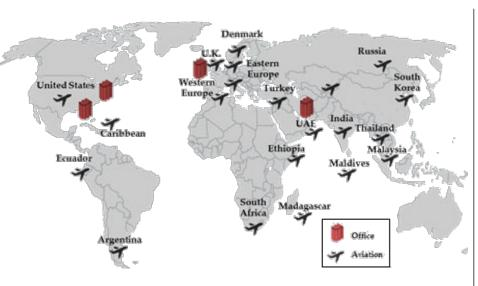
3) Excludes non-controlling equity interest and Corporate.

⁴⁾ Infrastructure business consists of Jefferson Terminal, Ports & Terminals, rail car cleaning assets and investment in FYX (which are included in Corporate and Other). Book equity is calculated as total equity less non-controlling equity interest in equity of consolidated subsidiaries as of September 30, 2020.



Aviation: A Differentiated Model – Engines the Key!⁽¹⁾

Engines and Aircraft for Dividend Coverage



Aviation Leasing

- 79 passenger aircraft
- 193 commercial jet engines
- Shareholders' equity of \$1.49 billion





- Engine leasing core competency
- Annualized Adjusted EBITDA Return on Equity⁽²⁾ of 19.3%
- No debt on portfolio
- Team, capital structure, focus = sustainable advantage – becoming a brand





1) As of September 30, 2020.

²⁾ Adjusted EBITDA is a non-GAAP measure. Annualized Adjusted EBITDA is Annualized Adjusted EBITDA Return on Equity excluding gain on sale of assets, for Q3 2020. Annualized data is presented for illustrative purposes only, and should not be considered indicative of future performance or actual results for any period. Please refer to the Aviation Leasing Historical Returns and Reconciliation of Non-GAAP Measures sections, included in the Appendix of the Company's Q3 2020 Earnings Supplement posted on the Company's website, for a reconciliation to the most comparable GAAP measure.

CFM56-5B/7B Engine Market Overview and Opportunity

- Largest engine market ever with ~22,000 engines⁽¹⁾
 - o In 10 years over 90% of current engines will exit their initial PBH contracts
 - o Cost of CFM56-5B/7B engine shop visits expected to double in 10 years
- FTAI has the potential to generate *meaningful EBITDA contribution* per shop visit⁽²⁾





¹⁾ Per 2017 MBA aviation report.

²⁾ Based on management's estimates. Actuals may vary.

³⁾ Life Limited Parts.

⁴⁾ Estimated annual after market overhauls; assumes 5 year mean time between removal ("MTBR") of after market engines.

CFM56 Partners and Programs

LOCKHEED MARTIN

- Leading Aerospace Manufacturer
- Core Competency: MRO⁽¹⁾/Labor
- Structure: Guaranteed Shop Capacity
- Term: 7-Year



- Largest Independent Engine Lessor
- Core Competency: Leasing/Asset Management
- Most comprehensive products and services in the largest engine market

A truly differentiated model

CHROMALLOY

- Leader in Engine Hot-section PMAs⁽²⁾
- Core Competency: Airfoils
- Structure: Exclusive
- Term: Perpetual



- Largest Aftermarket Parts Provider
- Core Competency: Used Serviceable Material
- Structure: Exclusive
- Term: 7-Year



Existing Infrastructure Investments

Assets with multiple growth avenues



Jefferson Terminal

- Terminal in Beaumont, Texas, one of North America's largest crude oil refining regions
 - Currently handles crude for local refiners and international markets as well as refined products for Mexico
 - Local refineries have 2.2 million BPD of refining capacity and are in the process of expanding to 2.5 million BPD.
- Connectivity to three Class I railroads
 - Union Pacific
 - BNSF Railway
 - Kansas City Southern Railway
- Sole handler of liquid hydrocarbons in Beaumont



Additional Infrastructure Opportunities

Assets under development



Repauno Port

- 1,630 acre deep-water seaport and logistics hub
- On the Delaware River near Philadelphia
- Active industrial market
 - Liquid storage logistics and warehouse facility
 - Water Depth: 40'
 - Rail connectivity to Conrail
 - Access to I-295 / I-95





Long Ridge Energy Terminal

- 1,660 acre industrial port and rail facility
- 485 MW combined-cycle power plant under construction (80% complete)
 - Will commence operations in August 2021, three months ahead of schedule
 - Run-rate EBITDA of \$120 million, 7 to 10 year fixed price contracts
 - Will start blending hydrogen into fuel mix by yearend, the first large gas turbine in the US to do so
- Currently dry bulk storage and logistics facility
- Potential for NGL logistical facility and integration with Repauno

Capital Structure & Financing Strategy

- Conservative approach to leverage
 - Leverage of approximately 60.0%⁽¹⁾ of total capital
- Total book value attributable to FTAI common shareholders is approximately \$1.0 billion, or \$11.23 per common share⁽²⁾

(\$s in millions)	September 30, 2020
Cash & Cash Equivalents	\$119.8
Total Debt ⁽³⁾	\$1,801.6
Shareholders' Equity	\$961.6
Preferred Equity	\$213.7
Non-controlling Interest	\$25.5
Total Equity	\$1,200.8
Total Capitalization	\$3,002.4
Debt/Total Capital	60.0%



¹⁾ As of Sentember 30, 2020

²⁾ Book value per share calculation based on \$961.6mm Shareholders' Equity divided by 85.6mm common shares outstanding at September 30, 2020.

³⁾ Total debt is net of approximately \$31.3mm of deferred financing costs; gross debt outstanding was \$1,832.9mm at September 30, 2020.

FTAI: Summary⁽¹⁾

- 1. Aviation: Growing portfolio generating significant contracted cash flow to cover dividend.
- **2. Infrastructure**: Attractive, well located, North American port and railroad terminals with multiple opportunities to grow over many years.⁽²⁾

Valuation

	2021 Dividend Yield Sensitivity		
	6.00%	5.50%	5.00%
Implied Stock Price	\$22.00	\$24.00	\$26.40
% Change ⁽³⁾	-5%	3%	13%

	Book Value Multiple Sensitivity		
	2.00x	2.50x	2.75x
Implied Stock Price	\$22.47	\$28.08	\$30.89
% Change ⁽³⁾	-3%	21%	33%











- (1) As of February 5, 2021, using latest published numbers. For illustrative purposes only. This presentation does not constitute a recommendation or offer to purchase or sell shares of FTAI. Please see "Disclaimers" at the beginning of this presentation.
- (2) See "Disclaimers" at the beginning of the Presentation.
- (3) Compared against the February 4, 2021 stock price of \$23.26.